

### **Template**

# **Place Card Templates**

Our place card templates can help you organize your dinner party guests. Choose from our basic template that works for any type of event or the holiday design that can help add some fun to your table.

**Templates Included:** 

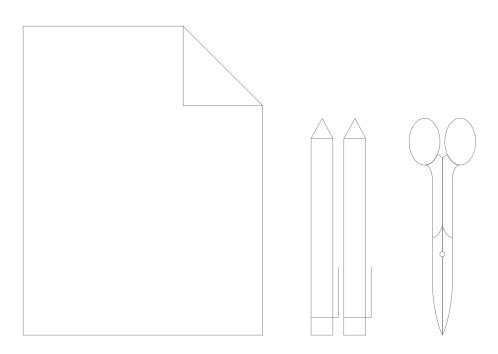
- 3 Basic Design
- 7 Holiday Design



#### **Template Instructions**

## **Place Card Templates**

Help make your table more festive with our holiday place card design or choose our basic design template which can be used anytime of year.



### **What You Will Need**

Hammermill® Premium Color Copy Cover, 80lb Scissors

Pen \*Optional

*Note:* This activity involves using scissors. Have an adult cut out the templates for any little ones.

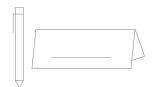
### **Instructions**

 Decide which design will work best for your dinner party. 5. Once each place card is cut out, fold them in half.




2. You can either download the Word doc. template and type in each name, or print them out and write the guests' name in yourself.


6. Write your guest's name on the front of the place card.



3. Print the chosen design.



7. Use the place cards to plan your seating arrangement before the party starts.



4. Cut along the dotted lines.



Paper for **Life**.°









Paper for **Life**.°

Delcone